Deer 19.31.13 NMAC

October 2, 2014
New Mexico State Game Commission Meeting
Socorro, NM

Public Meetings

Alamogordo - 47 people in attendance Raton - 4 people in attendance Las Cruces - 17 people in attendance Farmington - 14 people in attendance Silver City - 22 people in attendance Santa Fe - 5 people in attendance Roswell - 3 people in attendance

Public Comment

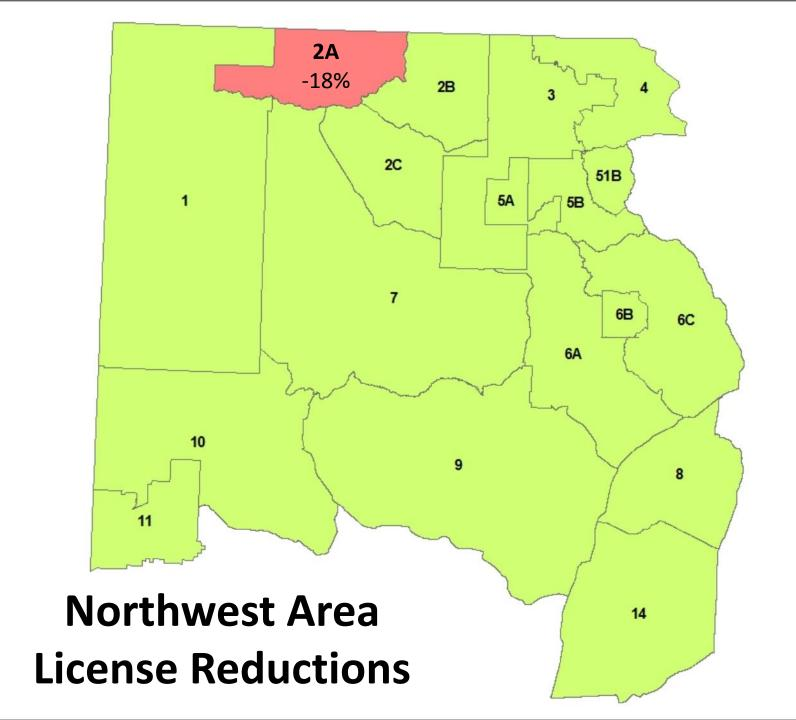
- 293 Public Comments Received to Date
- Common Comments
 - Reduce deer harvest/license numbers
 - Implement more predator control measures; including more hunter harvest
 - Antler restrictions both for and against
 - Increase doe harvest (too many does and too few bucks)
 - Provide more mobility impaired and youth hunt opportunities
 - Archery season hunt dates

Final Amendments:

- Reduce deer licenses by 11.5% statewide beyond 2014-2015 license numbers
- Extended all September archery hunts from September 1 to September 24
- Adjust muzzleloader hunts following the first archery season to September 27-October 3

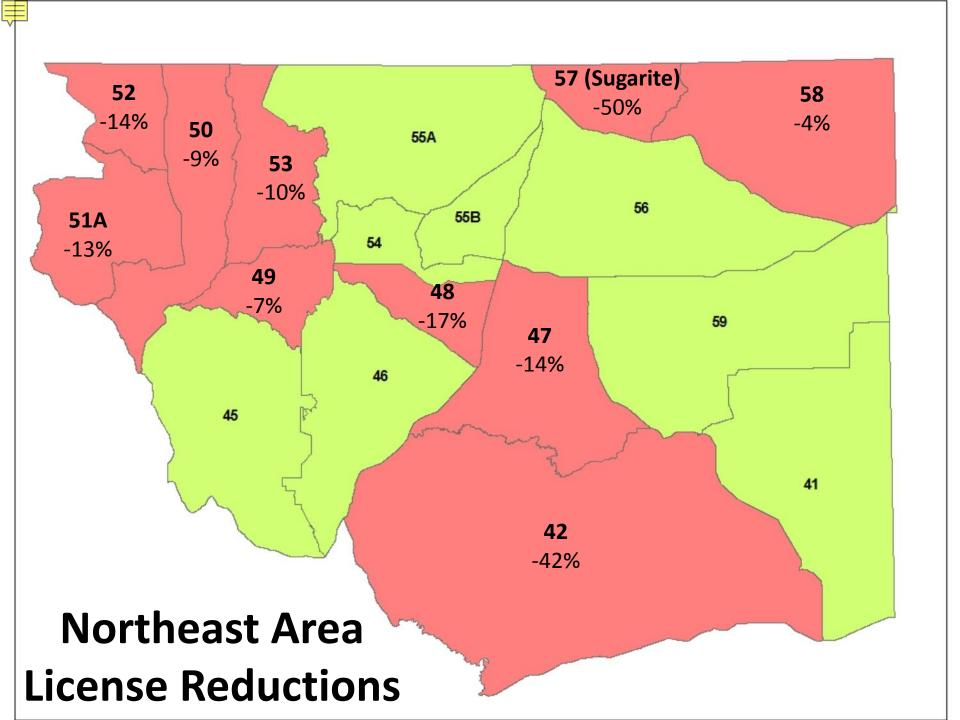
Final Amendments:

- Extend hunts held over the Thanksgiving holiday from 4 to 5 days
- Continue to allow archery hunters to hunt in both September and January
- Adjust season dates for calendar shift and to minimize overlap in deer and elk hunts



Northwest Area

 Add a private land archery hunt in GMU 8.

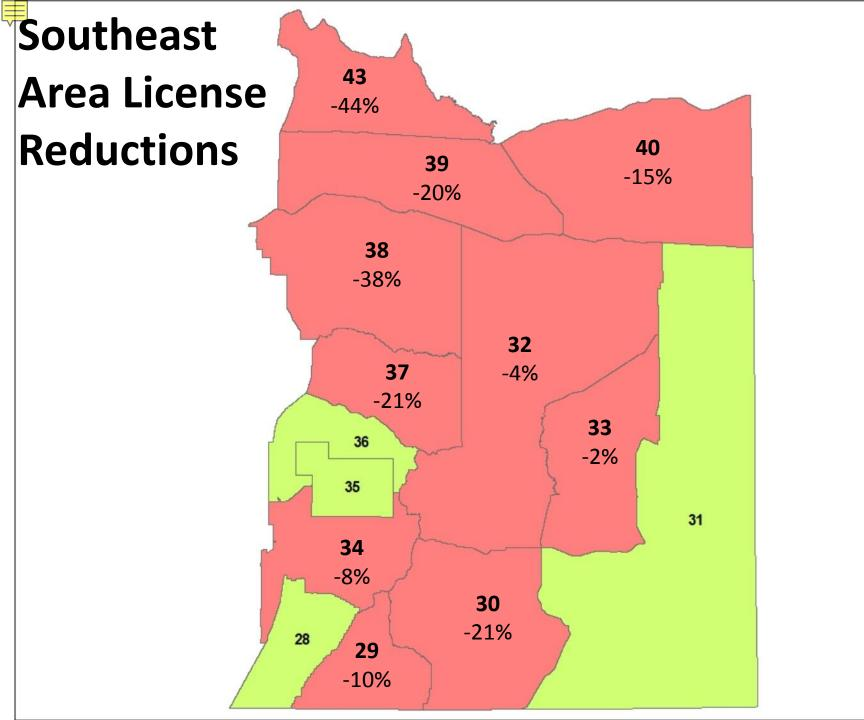


Northeast Area

- In an attempt to increase hunter success and reduce overlap with elk hunts
 - GMU 43: Shift muzzleloader hunt dates to late October
 - GMU 45: Remove 2nd Muzzleloader hunt and add licenses to 1st due to overlap with muzzleloader elk hunt
 - GMU 51: Combine the 1st and 2nd rifle hunts
- Create a new Muzzleloader hunt in GMU 48 of 20 Licenses

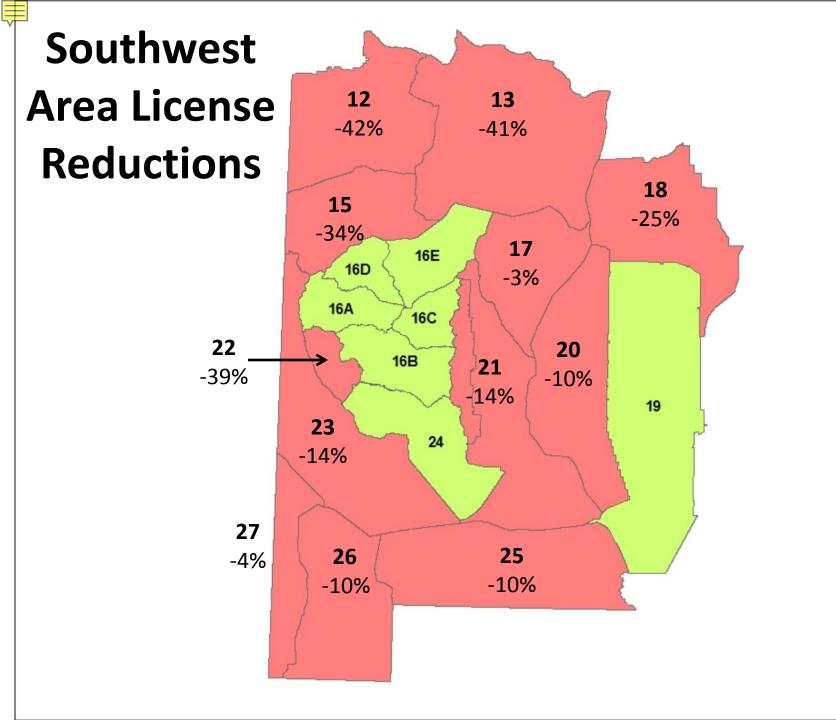
Northeast Area

- Create GMU 54 and GMU 55 YO Private Land deer hunts over the Thanksgiving holiday.
- GMU 57 Sugarite Canyon State Park: Reduce archery hunt license numbers by 50% at the request of Park staff due to crowding and safety concerns



Southeast Area

- Add specific wording to the deer rule noting that deer hunting is allowed on the prairie chicken conservation areas
- GMU 28 McGregor Range
 - Former Proposal: Have start date of GMU 28 rifle hunts match GMU 29 1st rifle hunt
 - Adjusted Proposal: Adjust GMU 28 rifle hunt dates to fall the Saturday and Sunday prior to Thanksgiving every year.
- Change the bag limit of the 1st Brantley, Seven rivers and Huey (YO) hunt from antlerless deer to either sex
- GMU 34: Shift season dates to separate MI and YO hunts from general rifle hunts



Deer License Reductions

- Reduce deer license numbers by 11.5% statewide (approximately 4,100 licenses)
- Purpose
 - Increase hunter satisfaction ratings
 - Increase hunter success



Questions?

\blacksquare

Harvest Data

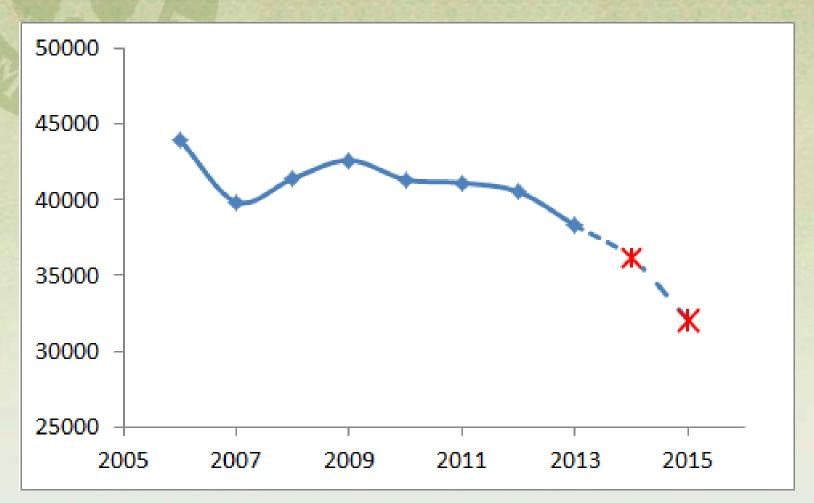
Statewide Public Draw and Private Land License Totals 2013-2014

								Estimate	d Harvest		
			Hunt	Licenses	# Hunters	Percent	Success			Satisfaction	Days
Hunt Code	GMU(s)	Weapon	Dates	Sold	Reporting	Reporting	Rate	Bucks	Does	Rating	Hunted
All	Statwide	Archery	All	7,629	6,903	90%	22%	1,407	42	3.2	6.6
All	Statwide	Muzzleloader	All	5,663	5,207	92%	20%	992	8	2.9	3.6
All	Statwide	Rifle	All	23,802	20,427	86%	26%	5,628	65	3.0	3.5
Over The Counter - Estimate All				1,207	0	0%	44%	483	10	3.5	3.7
Grand Total All		All	38,301	32,537	85%	25%	8,509	124	3.0	4.1	

- 38,301 licenses sold
- 25% Success
- 3.0 Satisfaction Rating

Idlife Managem

Statewide License Issuance



Antler Point Restrictions (APR's)

Perceived Benefits

- More mature bucks in population (all hunting pressure is focused this segment of population, resulting in younger age structure)
- Improves population productivity (may be true when Buck:Doe ratios fall below 10:100)
- More bucks in population (may occur if Buck:Doe very low [10:100] but no evidence of increase in adult bucks)

http://www.muledeerworkinggroup.com/Docs/MDWG%20Fact%206.pdf



Antler Restrictions and New Mexico

- Hunter success 5% lower during restrictions
 However, harvest was only focused on the older age class deer (>3.5 years old)
- B:D Ratio did not differ during restrictions or after restrictions

http://www.muledeerworkinggroup.com/Docs/MDWG%20Fact%206.pdf



Antler Restrictions

- Focus all hunting pressure on oldest age class, lowering average age of bucks in the population.
- Protects smaller antlered bucks (including those that will never become trophy animals)
- Most western states have discontinued the use of APR.

Population Status New Mexico

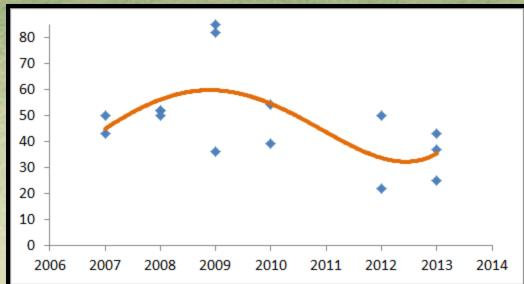
- Statewide Population Data (5 Year Averages)
 - 32 Bucks:100 Doe
 - 30% Yearling Bucks in the Population
 - 50 Fawns:100 Doe
- Given the current data and experiences from past antler restrictions, it is unlikely that implementing new antler restrictions will greatly influence mule deer population dynamics, including trophy potential.

Detailed Harvest Data 2013-2014

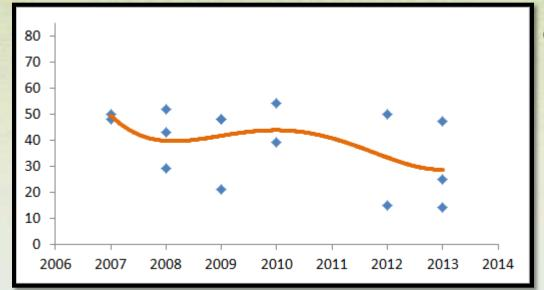
Statewide Public Draw License Totals											
			Licenses	# Hunters	Percent	Success	Estimated Harvest		Satisfaction	Days	
Hunt C	ode	GMU(s)	Weapon	Sold	Reporting	Reporting	Rate	Bucks	Does	Rating	Hunted
All		Statewide	Archery	6874	6329	92%	21%	1173	30	3.2	6.7
All		Statewide	Muzzleloader	5431	5015	92%	19%	889	8	2.9	3.6
All		Statewide	Rifle	19934	17625	88%	23%	4023	36	2.9	3.5
Grand Total		All	32239	28969	90%	22%	6085	74	3.0	4.2	

Statewide Private Land License Totals										
			Licenses	# Hunters	Percent	Success	Estimated Harvest		Satisfaction	Days
Hunt Code	GMU(s)	Weapon	Sold	Reporting	Reporting	Rate	Bucks	Does	Rating	Hunted
All	Statewide	Archery	755	574	76%	36%	234	12	3.5	5.7
All	Statewide	Muzzleloader	232	192	83%	47%	103	0	3.5	3.4
All	Statewide	Rifle	3868	2847	74%	45%	1605	29	3.4	3.3
OTC (No	n Reporting) - Estimate	1207	0	0%	44%	483	10	3.5	3.7
Grand Total All		6062	3613	60%	44%	2424	50	3.5	3.7	

Statewide Trend Bucks: 100 Does



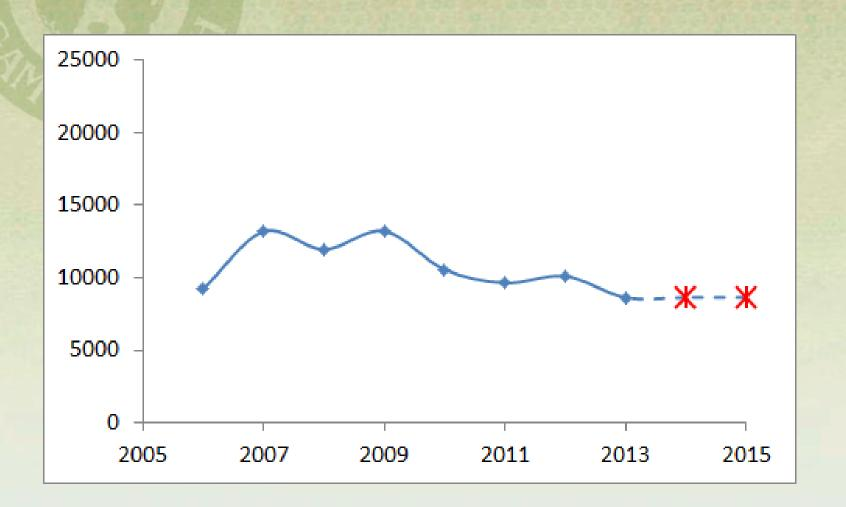
Statewide Trend Fawns:100 Does



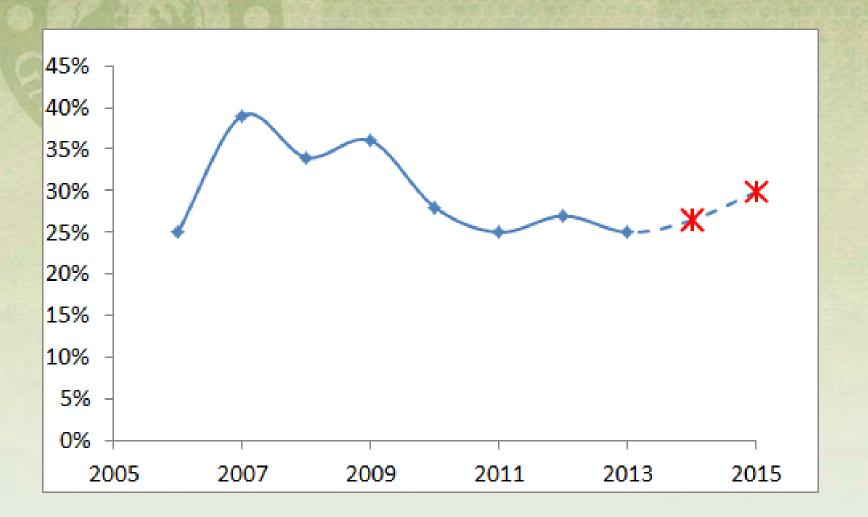
Coues White-tailed Deer



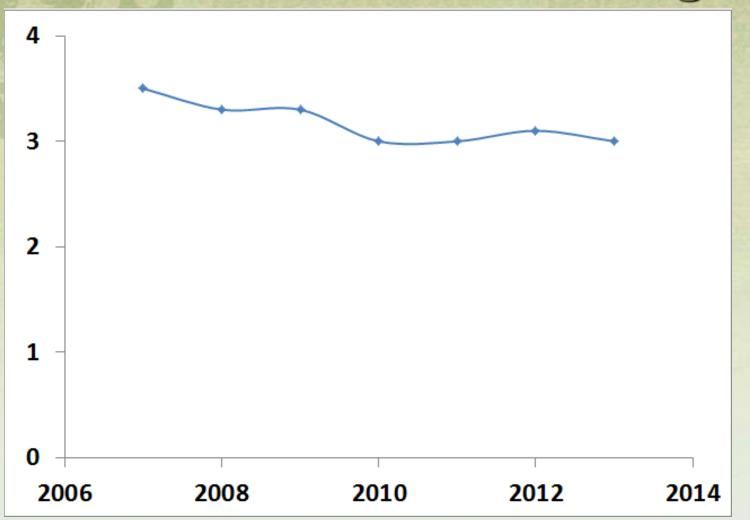
Statewide Harvest



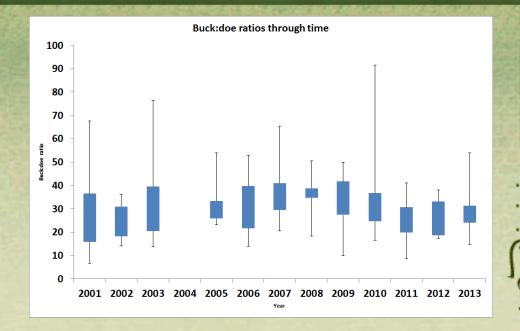
Hunter Success Rate

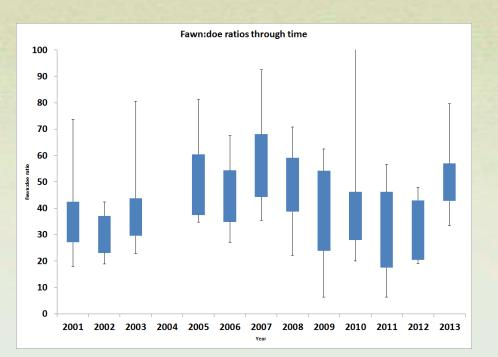


Statewide Hunter Satisfaction Rating

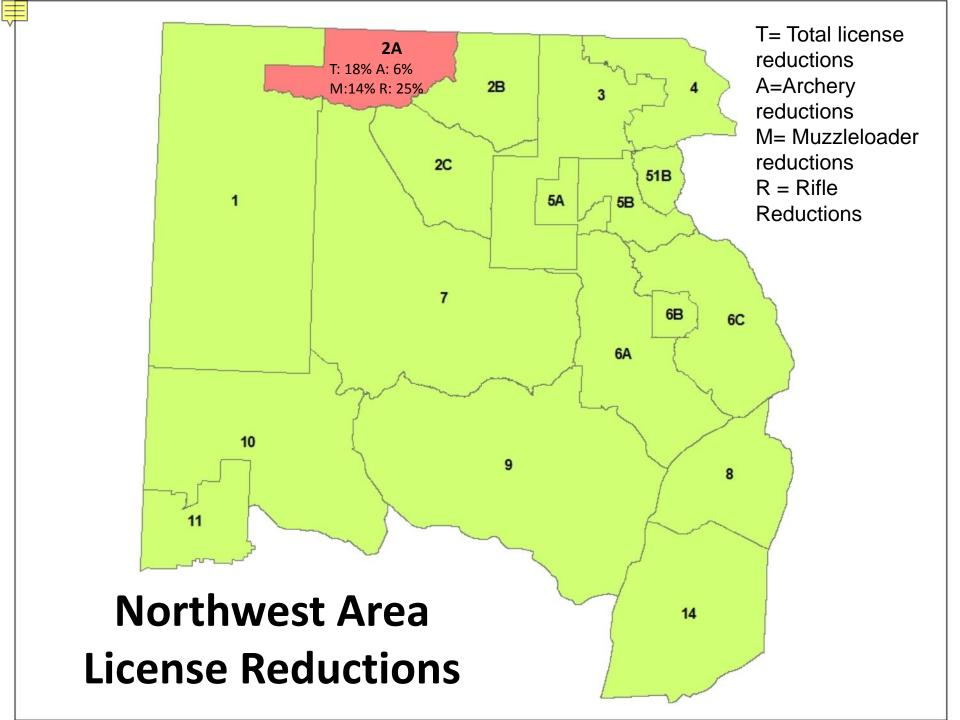


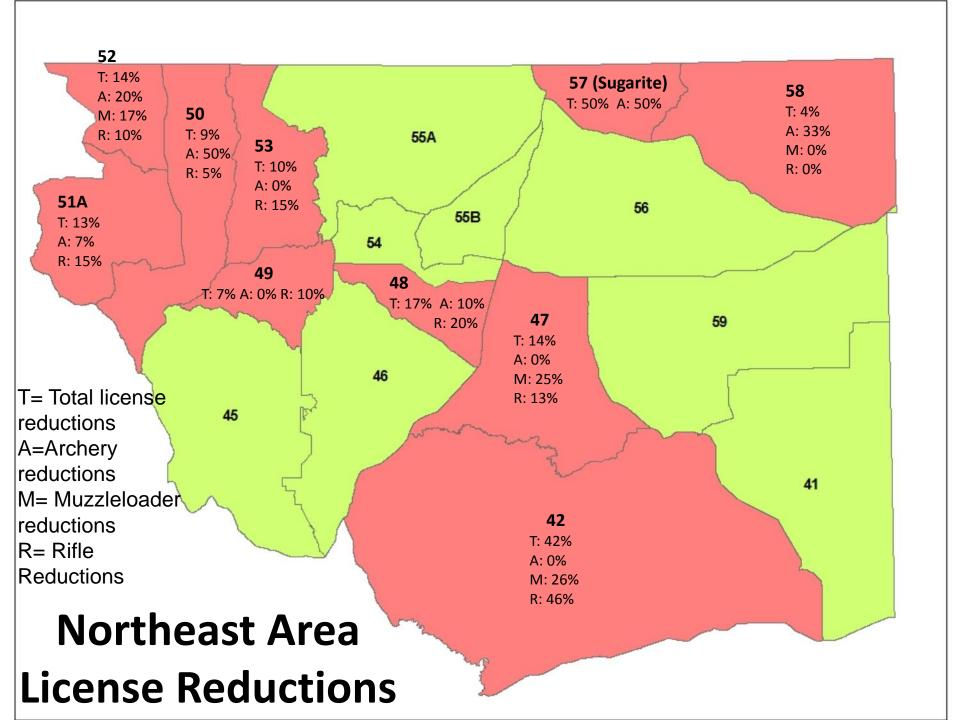


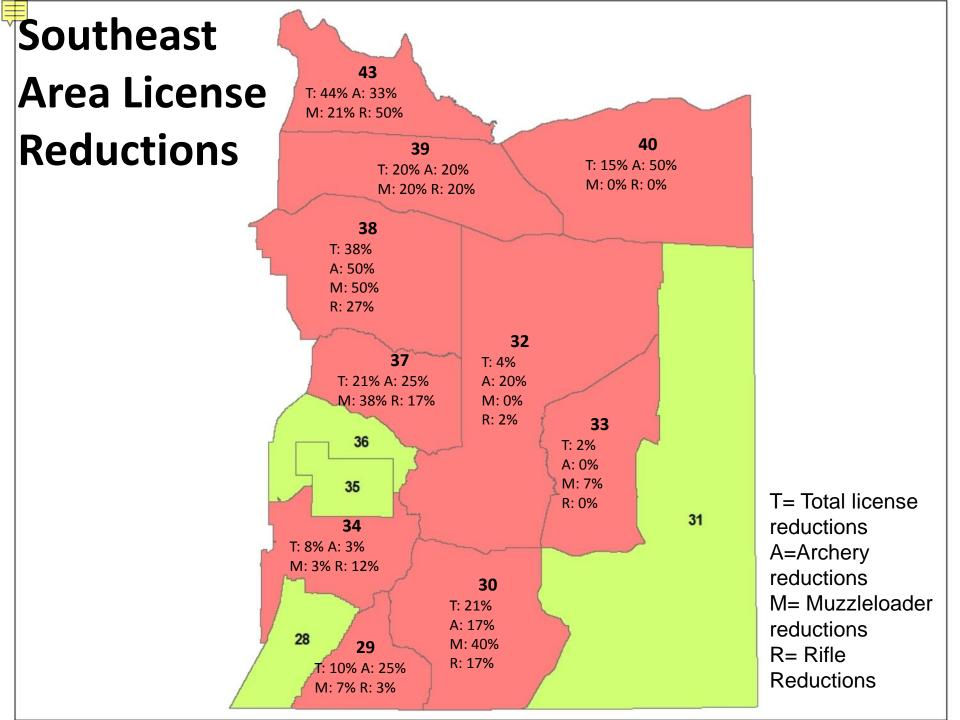












Southwest T= Total license reductions 12 13 **Area License** T: 42% A=Archery T: 41% A: 10% reductions A: 33% M:10% M= Muzzleloader M:22% Reductions R: 49% R: 49% 18 reductions **15** T: 25% R= Rifle T: 34% A: 50% A: 15% M: 24% 17 Reductions M: 25% T: 3% 16E R: 30% A: 9% 16D M: 0% R: 0% 16A 16C 22 20 T: 39% 21 T: 10% A: 50%-16B T: 14% A: 0% M:35% A: 0% M: 15% R: 36% 19 M: 30% R: 10% 23 R: 14% T: 14% 24 A: 28% M: 29% R: 0% 27 T: 4% A: 10% 25 26 M: 5% T: 10% A: 30% M:10% R: 0% T: 10% R: 0% A: 30% M: 20% R: 0%